

Music Studies 2024

Question booklet

- Questions 1 to 13
- Answer **all** questions
- · Write your answers in this question booklet

Examination information

Materials

- Question booklet
- Score booklet
- Formula sheet
- Manuscript paper
- SACE registration number label

Instructions

- Show all working in the question booklet
- Use a sharp dark pencil, or a black or blue pen
- You may use manuscript paper for rough work

Total time: 130 minutes Total marks: 120

© SACE Board of South Australia 2024


The SACE Board of South Australia acknowledges that this examination was created on Kaurna Land. We acknowledge First Nations Elders, parents, families, and communities as the first educators of their children, and we recognise and value the cultures and strengths that First Nations students bring to the classroom. We respect the unique connection and relationship that First Nations peoples have to Country, and their ever-enduring cultural heritage.

Attach your SACE registration number label here



Recorded examples of music will be played to help answer Questions 1 to 11. Answer **all** questions in the spaces provided after each question.

- 1. One example from each of the following nine groups ((a) to (i)) will be played *three times*, followed each time by a 5-second pause.
 - (a) Tick the appropriate box to indicate which rhythm is played. One bar of crotchets will be given on the metronome to set the tempo.




(b) Tick the appropriate box to indicate which rhythm is played. One bar of quavers will be given on the metronome to set the tempo.



(1 mark)

(c) Tick the appropriate box to indicate which melody is played. One bar of crotchets will be given on the metronome to set the tempo.




(1 mark)

(d) Tick the appropriate box to indicate which melody is played. One bar of crotchets will be given on the metronome to set the tempo.



(e) Tick the appropriate box to indicate which type of chord is played.



(f) Tick the appropriate box to indicate the time signature of this music.




(g) Tick the appropriate box to indicate the time signature of this music.




(1 mark)

(h) Tick the appropriate box to indicate which chord progression is played as the harmonic backing to the given melody, using the chord language that you are most familiar with.



(i) Tick the appropriate box to indicate which chord progression is played as the harmonic backing to the given melody, using the chord language that you are most familiar with.



2. A four-bar piece in $\frac{3}{4}$ time will be played *four times*, followed each time by a 20-second pause. Complete the rhythm of the piece on the stave provided. This piece does not have rests.

Each time before the piece is played, two bars of crotchet beats will be given on the metronome to set the tempo.




(6 marks)

3. A broken chord will be played *three times*, followed each time by a 10-second pause. Name the chord in the space provided and write the other notes of the chord on the stave provided. The lowest note of the chord is given.

Two scales ((a) and (b)) will each be played *twice*, followed each time by a 10-second pause.
Add accidentals as needed to complete the scales.

After the pause, the scales will be played *a third time* so that you can check your answers.

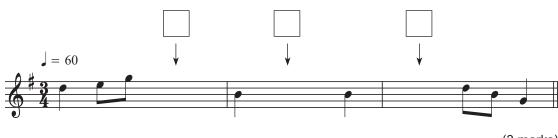


(1 mark)

 (a) This notated melody for violin will be played *four times*, followed each time by a 10-second pause. Indicate which three of the four melodic fragments below are used in each of the three blank spaces.



Each time the melody is played, the tonic chord will be played to set the tonality and one bar of crotchets will be given on the metronome to set the tempo. The piano plays an accompaniment to the melody.



- (3 marks)
- (b) A piece for oboe and cello in the key of F♯ minor will be played *four times*, followed each time by a 20-second pause. Complete the cello part on the bass stave provided. The rhythm of the cello part is given below the stave and the first and last notes of the part are provided.


Each time the piece is played, the tonic chord will be played to set the tonality, and one bar of quavers will be given on the metronome to set the tempo.



(6 marks)

6. The first four bars of a melody will be played *twice*. The second playing will be followed by a 3-minute pause.

Develop and complete the eight-bar melody on the stave provided to complement the first four bars.



(5 marks)

7.	Ref	fer to the score for 'Mezzo Sonatina' on pages 2 and 3 of the score booklet.	
		s music will be played <i>once</i> , followed by a 4-minute pause. Answer questions (a) to (j) I may answer the questions at any time during the music or the pause.	below.
	Afte	er the pause, the music will be played <i>a second time</i> so that you can check your answ	ers.
	(a)	Name the form of the piece.	
			(1 mark)
	(b)	Name the chord used at bar 3, marked (i).	
			(1 mark)
	(c)	Name the chord used at bar 12, marked (iii).	
			(1 mark)
	(d)	Name the type of cadence used at the end of the piece, marked (iv).	
			(1 mark)
	(e)	(i) Name the instrument which plays the melody from bar 9.	
			(1 mark)
		(ii) Give two reasons for your answer.	
		1	
		2	(1 mark)
	(f)	The chord marked (ii) in bar 4 is a D ⁷ . In the context of this opening section in C mine tick the box which would best describe the chord's function.	or,
		The II ⁷ of the relative major	
		The I ⁷ of the subdominant	
		The V ⁷ of the dominant key	
		The IV ⁷ of the submediant	(1 mark)
	(g)	Describe the role that the left hand plays from bars 9 to 15 in the piano part.	
			(1 mark)

(h) Which compositional device below best describes the development of melodic material from bar 10 to bar 11?



(i) Which compositional device below best describes the relationship between the top stave of the piano and clarinet in bars 13 and 14?

Augmentation	
Sequence	
Imitation	
Inversion	(1 mark)

(j) Describe the relationship between the keys of the different sections of this piece.

_____ (1 mark)

8. A 2-minute piece will be played *four times*, followed each time by a 45-second pause. You may answer questions (a) to (e) below at any time during the music or pauses.

There are four sections or 'episodes' to this piece.

(a) In this piece, there is the sound of a can opening and pouring. Describe the function of these sounds in the piece.

_____ (1 mark) (b) Tick the box which best describes the type of texture used in the second episode. Heterophonic Monophonic Homophonic Multi-layered (1 mark) (c) Describe the following musical elements heard at the end of episode two. (i) Rhythmic effect (1 mark) (ii) Tempo (1 mark) (iii) Volume ______ (1 mark) (d) Describe two main features relating to timbre in episode three. (i) Feature 1 (1 mark) (ii) Feature 2 (1 mark) (e) Describe the use of the following musical elements in this piece. (i) Pitch _____ (1 mark) (ii) Meter (1 mark) 9. The melody below, 'St Clement', will be played *once*.



Refer to the score of 'Fantasy on St Clement' on pages 4 and 5 of the score booklet.

This arrangement, titled 'Fantasy on St Clement', which has been written for wind quintet, will be played *twice*. The first playing will be followed by a 60-second pause, and the second playing by a 4-minute pause.

Answer questions (a) to (g) below.

(b

After the 4-minute pause, the arrangement will be played *a third time* so that you can check your answers.

(a) Tick the box which best demonstrates the function of the first four bars of the arrangement.

	A variation of the melody	
	A fanfare introduction	
	The introduction of all thematic material	(1 mark)
) (i)	State the instrument that first plays the melody.	
		(1 mark)
(ii)	State the bar number where we first hear the melody.	

_____ (1 mark)


(c) Name the broken chord played by the flute in the bars indicated in the table below. Use the chord language that you are most familiar with.

Bar numbers	Broken chord played by the flute
Bar 13, marked (ii)	
Bar 14, marked (iii)	
Bar 14, marked (iv)	
Bar 14, marked (v)	

(d) What role does the horn play in bars 19 to 25 in the arrangement?

_____ (1 mark)

(e) In bar 2, an excerpt of the clarinet part is marked (i). Rewrite this excerpt in concert pitch, using a key signature.



10. Refer to the score for 'Musings on Mallets' on pages 6 to 8 of the score booklet.

This piece, a theme with three variations, will be played only *once*. After the piece has been played, there will be a 6-minute pause. Compare each variation with the theme, using the table provided. You may begin to answer the questions while the music is being played.

Complete the table below by describing the theme and the variations, with reference to rhythm and meter, scale or mode used, and the instruments playing the melody.

Compare:	Rhythm/meter	Scale/mode used	Instrument(s) playing the melody
Theme			
Variation I			
Variation II			
Variation III			

(12 marks)

- 11. The melody below, with chord symbols included, will be played *twice*. After the *second* playing, there will be a 5-minute pause. Compose the remainder of the three parts on the staves below to complement the melody.
 - Use suitable chord-voicing and voice-leading.
 - Do not alter the given melody.
 - Use the chord progression.
 - Add at least one chord extension.
 - · Include chord and non-chord notes in each part.

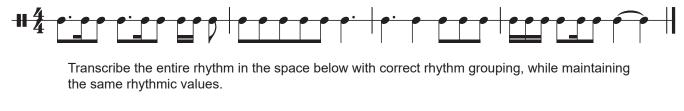



(12 marks)

This is the end of the recorded section of this examination. Please complete Questions 12 and 13 to finish the examination.

12. There is no recorded example of music for this question.

The following rhythm has been incorrectly grouped in some places.





(4 marks)


13. There is no recorded example of music for this question.

Answer one option from this question, Option A or Option B.

OPTION A: FOUR-PART VOCAL STYLE

Harmonise the following melody in four-part vocal style using smooth part-writing, including the use of a cadential six-four/second inversion progression and a dominant seventh chord.

Identify your chosen chords under the stave, using appropriate roman numerals or chord symbols. Include chord inversions and unessential notes in inner parts as appropriate.



(24 marks)

OR

OPTION B: JAZZ-RELATED HARMONY

Harmonise the following melody in jazz-related style for keyboard using piano-voicing and smooth voice-leading, including two modulations to a key other than the tonic.

Write your chord symbols above the keyboard part. Include at least one extended chord, and at least one alteration as appropriate.



Medium swing

(24 marks)

This is the end of the examination.



Music Studies 2024

Score booklet


- Refer to these scores when answering Questions 7, 9, and 10
- Write your answers in the question booklet




7. Refer to the following score when answering the questions on pages 9 and 10 of the question booklet.




Mezzo Sonatina












9. Refer to the following score when answering the questions on pages 12 and 13 of the question booklet.



Fantasy on St Clement







PLEASE TURN OVER

10. Refer to the following score when answering the question on page 14 of the question booklet.



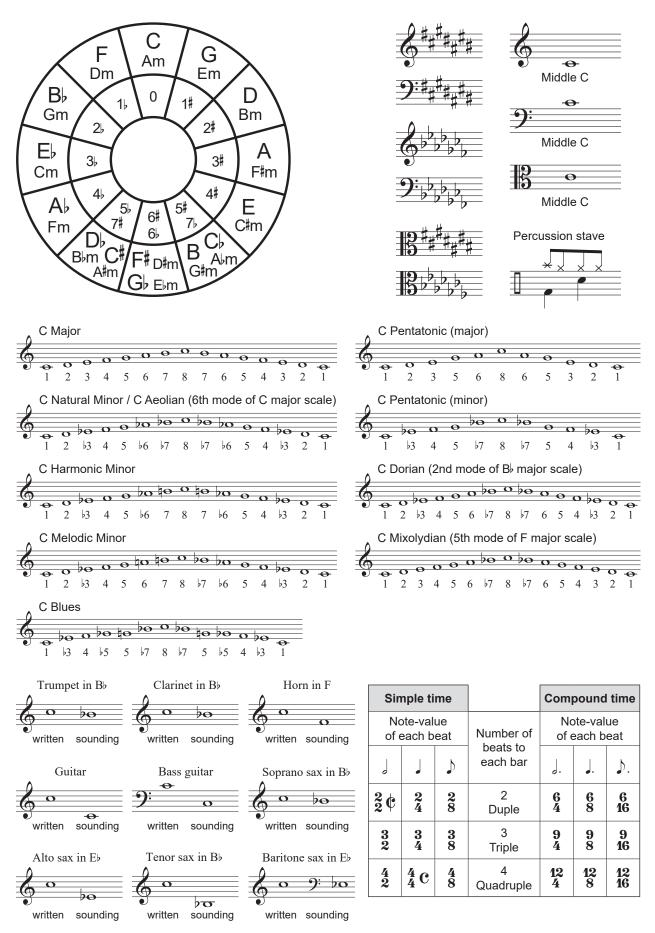
Musings on Mallets







MUSIC STUDIES FORMULA SHEET



	Naming intervals by number and tonality name								
	Upper pitch is	Upper pitch is	Upper pitch	Upper pitch is			(Roman numera refer to major sca		
	two semitones	one semitone	is within the	one semitone		1	Tonic	Ι	
Interval	lower (than the major	lower (than the major	(than the major cale of the lower tonic note)	higher (than the major		2	Supertonic	ii	
	scale of the lower tonic note)	scale of the lower		scale of the lower		3	Mediant	iii	
	ionic note)	tonic note)		tonic note)		4	Subdominant	IV	
Unison, Octave,		Diminished	Perfect	Augmented		5	Dominant	V	
4th, 5th						6	Submediant	vi	
2nd, 3rd,	Diminished	Minor	Major	Augmented		7	Leading note	vii	
6th, 7th	Diministred	WIND	iviajoi	Augmenteu		8	Upper tonic	VIII	


С				С			

Diatonic 7th Chords (in C major)

Cmaj ⁷	Dm ⁷	Em ⁷	Fmaj ⁷	G^7	Am^7	Bø
_0			0	-0-	-8-	_8
68	-8-	<u>_8</u> _	<u>8</u>	-8-	-8-	-8
8	-8-	-8-	0	<u> </u>		
Ι	ii	iii	IV	V	vi	vii
1	2	3	4	5	6	7

Chord name	Symbol	Root	3rd	5th	7th
Major	Х	Х	4st	3st	
Minor	Xm	Х	3	4	
Diminished	X°	Х	3	3	
Augmented	X+	Х	4	4	
Major 7	Xmaj7	Х	4st	3st	4st
Dominant 7	X7	Х	4	3	3
Minor 7	Xm7	Х	3	4	3
Half Diminished 7 or Minor 7♭5	X ^{ø7} or Xm7♭5	х	3	3	4
Diminished 7	X°7	Х	3	3	3
Augmented 7	X ⁺⁷	Х	4	4	2

Triads and 7th Chords (built above C)



inversion	inversion

Basic cadences				
Perfect	5-1 (V-I)			
Plagal	4-1 (IV-I)			
Interrupted	5-6 (V-vi)			
Imperfect	1-5 (I-V) 2-5 (ii-V) 4-5 (IV-V) 6-5 (vi-V)			

Standard chore	d progressions
145	1 4 7 3 6 2 5 1
1564	16251
1465	6251
1 67 4	2516
15634145	1 4 3 6
	1736
	56